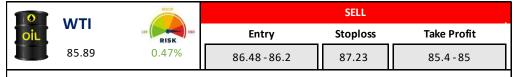
PMEX UPDATE





The scrip is trading below its 50 DMA. The RSI resides at 47.

April 1	GOLD		BUY				
1 US 859.9 FARSOLA	GOLD	RISK	Entry	Stoploss	Take Profit		
****	1,987.15	-0.03%	1981 - 1984	1,973.2	2000 - 2003		

The scrip is trading above its 200 DMA. The RSI resides at 67.

DREDIT	PLATINUM		BUY				
PLATINUM			Entry	Stoploss	Take Profit		
999.6 597253 000000	903.4	0.11%	898 - 900	895.84	907.85 - 910.11		

The scrip is trading above its 50 MA (4-hourly). The RSI resides at 48.

	COPPER	NI TIN	BUY				
夏	COPPER	RISK	Entry	Stoploss	Take Profit		
	3.59	0.36%	3.5822 - 3.59	3.55	3.6266 - 3.63		

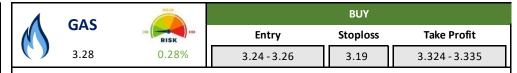
The scrip is trading above its 50MA (4-hourly). The RSI resides at 43.

DOW Entry Stoploss Take Prof	
	t
33,128 0.18% 33020 - 33070 32,877 33215 - 332	:50

The index is trading below its 200 DMA. The RSI resides at 34



The scrip is trading below its 50 MA (4-hourly). The RSI resides at 50.



The scrip is trading above its 50 DMA. The RSI resides at 56.



The scrip is trading above its 50MA (4-hourly). The RSI resides at 56.



The scrip is trading above its 50MA (4-hourly). The RSI resides at 43.




The index is trading below its 200 DMA. The RSI resides at 36.

Abbasi and Company (Private) Limited

PMEX UPDATE



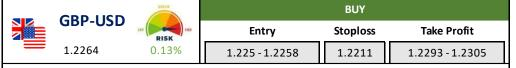




The index is trading below its 50 MA (4-hourly). The RSI resides at 41.

The scrip is trading above its 50MA (4-hourly). The RSI resides at 59.





The index is trading above its 200 MA (4-hourly). The RSI resides at 57.

The index is trading below its 200 MA (4-hourly). The RSI resides at 51.

Major Headlines

Oil prices regain some ground on Israel-Hamas war uncertainty Dow futures lift, Alphabet and Microsoft earnings in focus

Oil prices rose on Tuesday, recovering some of the previous day's losses, as investors remained nervous that the Israel-Hamas war could escalate into a wider conflict in the oilexporting region, causing potential supply disruptions. Brent futures climbed 57 cents, or 0.6%, to \$90.40 a barrel by 0321 increased 54 cents, or 0.6%, to \$86.03 a barrel. see more...

Gold shows surprising strength despite sky-high Treasury BoJ announces to conduct unscheduled JGB-buying operation GBP/USD moves on an upward trajectory near 1.2270 ahead of yields, silver continues to be undervalued

Gold prices continued to shrug off rising rate hike expectations and skyrocketing Treasury yields as they remain near \$2000 per ounce, and while silver's low prices supported coin sales, buy JPY300 billion yen (\$2.00 billion) in Japanese governemnt the precious metal remains oversold, according see more...

US stock futures were trading higher during Monday's evening deals, with investors bracing for fresh earnings results from major tech companies. By 7:10pm ET (11:10pm GMT) Dow Jones Futures, S&P 500 Futures and Nasdag 100 Futures were up 0.2% apiece. In extended deals, TrueBlue Inc (NYSE:TBI) fell GMT, while U.S. West Texas Intermediate crude futures 16.1% after reported Q3 EPS of \$0.16, versus \$0.24 expected, while revenue see more...

on Wednesday

Bank of Japan (BoJ) announced on Tuesday that it will conduct an unscheduled bond operation on Wednesday, offering to bonds (JGBs) with maturities. see more...

EUR/USD Price Analysis: Moves upward toward 1.0700 ahead of Eurozone PMI

EUR/USD continues to move upward for the fourth successive day, trading higher around the 1.0680 level during the Asian session on Tuesday. The pair encounters challenges stemming from the decline in the US Dollar (USD), coupled with an improved risk sentiment amid geopolitical tensions in the Middle East. see more...

UK employment, PMI data

GBP/USD continues the winning streak that began on Thursday, trading higher near 1.2270 during the Asian session on Tuesday. The pair receives upward support due to the correction in the US Dollar (USD), coupled see more...

Abbasiand Company (Private) Limited

ECONOMIC CALENDAR



Event	Dates	Time	Currency	Importance	Actual	Forecast	Previous
S&P Global Services PMI (Oct)	24-Oct-23	6:45 PM	USD	High Volatility		49.9	50.1
Building Permits	25-Oct-23	5:00 PM	USD	High Volatility		1.473M	1.541M
New Home Sales (Sep)	25-Oct-23	7:00 PM	USD	High Volatility		680K	675K
Crude Oil Inventories	25-Oct-23	7:30 PM	USD	High Volatility		-0.500M	-4.491M
Fed Chair Powell Speaks	26-Oct-23	1:35 AM	USD	High Volatility			
Deposit Facility Rate (Oct)	26-Oct-23	5:15 PM	EUR	High Volatility		4.00%	4.00%
ECB Interest Rate Decision (Oct)	26-Oct-23	5:15 PM	EUR	High Volatility		4.50%	4.50%
Core Durable Goods Orders (MoM) (Sep)	26-Oct-23	5:30 PM	USD	High Volatility		0.20%	0.40%
GDP (QoQ) (Q3)	26-Oct-23	5:30 PM	USD	High Volatility		4.20%	2.10%
Initial Jobless Claims	26-Oct-23	5:30 PM	USD	High Volatility		209K	198K
ECB Press Conference	26-Oct-23	5:45 PM	EUR	High Volatility			
Pending Home Sales (MoM) (Sep)	26-Oct-23	7:00 PM	USD	High Volatility		-1.30%	-7.10%
Core PCE Price Index (MoM) (Sep)	27-Oct-23	5:30 PM	USD	High Volatility		0.30%	0.10%
Core PCE Price Index (YoY) (Sep)	27-Oct-23	5:30 PM	USD	High Volatility		3.70%	3.90%

Source: Investing.com

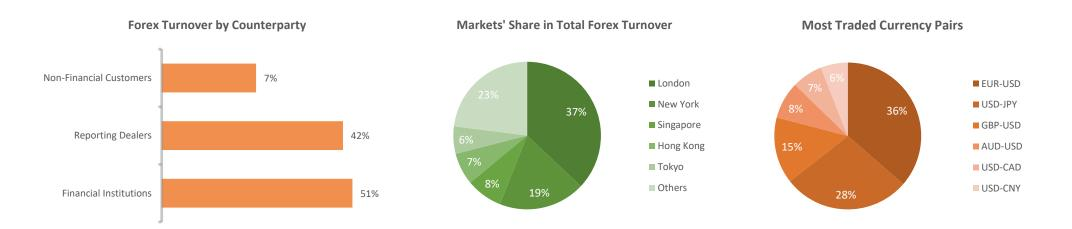
Abbasiand Company (Private) Limited

FOREX MARKETS' STATISTICS





Note: This chart shows the normal forex trading times of all the major forex trading centers across the globe in Pakistan Standard Time.



Sources: ACPL Research, Forexmarkethours, Dailyfx, Ig

Abbasiand Company (Private) Limited 4

DISCLAIMER

This report has been prepared by Abbasi and Company (Private) Limited and is provided for information purposes only. Abbasi and Company (Private) Limited (ACPL) is engaged in brokerage business of commodities futures in Pakistan and to provide the trading/ execution facility on Pakistan Mercantile Exchange (PMEX). There is risk of loss in trading in derivatives (futures). The author, directors and other employees of Abbasi and Company (Private) Limited and its affiliates cannot be held responsible for any loss in trading. Futures; futures on margin carries a high level of risk and may not be suitable for all investors. The high degree of leverage can work against the investor/ traders. Before deciding to invest in Commodity derivatives, you should carefully consider your investment objectives, level of experience, and risk appetite. The possibility exists that you could sustain a loss of some or all of your initial investment and therefore you should not invest money that you cannot afford to lose. You should be aware of all the risks associated with futures trading in commodities and other financial products. We take no responsibility for any loss made in investment on any instruments through us. In any event Abbasi and Company (Private) Limited, its affiliates, agents will not be liable to anyone for any loss made or action taken for investment/ trading. Abbasi and Company (Private) Limited, its affiliates, directors and employees cannot be held responsible for any loss in trading due to any problem in connectivity; failure of system; technical problem in the software or any other reason whatever.

All the reports/ recommendations/ trading calls/ opinions are advisory in nature and contains the opinions of the author, which are not to be construed as investment advices. The author, directors and other employees of Abbasi and Company (Private) Limited and its affiliates cannot be held responsible for the accuracy of the information presented herein or for the results of the positions taken based on the opinion

Derivatives trading involve substantial risk. The valuation of the underlying may fluctuate, and as a result, clients may lose their entire original investment. In no event should the content of this research report be construed as an express or an implied promise, guarantee or implication by, or from, Abbasi and Company (Private) Limited that you will profit or that losses can, or will be, limited in any manner whatsoever. Past results are no indication of future performance. The information provided in this report is intended solely for informative purposes and is obtained from sources believed to be reliable. Information is in no way guaranteed. No guarantee of any kind is implied or possible where projections of future conditions are attempted. Investments in securities market are subject to market risks, read all the related documents carefully before investing.

All rights reserved by Abbasi and Company (Private) Limited. This report or any portion hereof may not be reproduced, distributed, or published by any person for any purpose whatsoever. Nor can it be sent to a third party without prior consent of Abbasi and Company (Private) Limited. Action could be taken for unauthorized reproduction, distribution, or publication.

The research analyst, primarily involved in the preparation of this report, certifies that (1) the views expressed in this report accurately reflect his/her personal views about the subject commodity/index /currency pair and (2) no part of his/her compensation was, is or will be directly or indirectly related to the specific recommendations or views expressed in this report.

DISCLOSURE

Following exchange rates are used to convert investment and profit values:

- USD/PKR: 279.12
- JPY/PKR: 1.86

To arrive at our Target Price, Abbasi & Company (Private) Limited uses following methods:

- Technical Analysis
- Fundamental Analysis

Furthermore, profit and returns are inclusive of all expenses including PMEX Fee, ACPL Fee & Sales Tax

RESEARCH DISSEMINATION POLICY

Abbasi & Company (Private) Limited endeavors to make all reasonable efforts to disseminate research to all eligible clients in a timely manner through either physical or electronic distribution such as email, fax mail etc. Nevertheless, all clients may not receive the material at the same time.

PREPARED BY

Haroon Abdul Razzaq Phone: (+92) 42 38302028 Ext: 116

EXI: 110

Email: haroon@abbasiandcompany.com

RESEARCH DEPARTMENT

6 - Shadman, Lahore Phone: (+92) 42 38302028; Ext: 116, 117 Email: research@abbasiandcompany.com web: www.abbasiandcompany.com

HEAD OFFICE

6 - Shadman, Lahore Phone: (+92) 42 38302028 Email: support@abbasiandcompany.com web: www.abbasiandcompany.com